

PROJO S

LED LIGHTING



DESCRIPTIONS

PROJO S Square shape LED Surface Floodight for outdoor use. Structure material: Aluminium, beautiful and good self-cleaning

SPECIFICATIONS

| Mounting | Surface Mounted |
|--------------------------|------------------------------------------|
| Light Source | CREE |
| Chip's Qty | 16pcs |
| Material | Die Casting Aluminium |
| Finish | Akzo Nobel Coating RAL9023 |
| Body Color | Dark Gray |
| Diffuser | Clear Tempered Glass |
| CRI | Ra>80 |
| Beam angle | 17°, available with different beam angle |
| Ambient temperature | -20°C ~ +50°C |
| Average Life Time (Hrs) | 50,000 Hrs |
| Driver Mounting | Built-it |
| Input Voltage/ Frequency | 220-240V, 50/60Hz |

PROJO S - Surface Flood Light














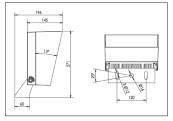



APPLICATION

For Outdoor.



DIMENSIONS





| | -74200 | | | | | |
|---|----------------------------------------------|--|--|--|--|--|
| | -150 | | | | | |
| | \\\\\\\\\\\\\\\\\\\\\\\\\\\\\\\\\\\\\\ | | | | | |
| | $\times \times / \mathbb{H} / \times \times$ | | | | | |
| | -::"\ | | | | | |
| | L X X \ | | | | | |
| | | | | | | |
| | " | | | | | |
| | | | | | | |
| | | | | | | |
| | | | | | | |
| | | | | | | |
| | -»\\\\\\\\\\\\\\\\\\\\\\\\\\\\\\\\\\\\ | | | | | |
| | V C.D.W.E.S.D | | | | | |
| | -1 0.0 V X . 0.0 | | | | | |
| | -30 20 | | | | | |
| | 0 | | | | | |
| U | | | | | | |

| CODE | Wattage | Delivered Output (lm) | Color Temperature | Dimension (mm) | · · |
|------------------------------------|---------|-----------------------|---------------------|----------------|-----|
| RAY- PROJO S- FLD - 220- IP66- 80W | 80W | 6000lm | 2700K/ 3000K/ 4000K | as per drawing | N/A |

st On/Off built-in driver as a standard, o-10 and DALI dimmable Driver as an optional.

^{**} the power can be changed upon request.